

CHAUVIN

6

89.6 A (2)

94.1 A 3

47 5 50ms Al++1121 A2+ -788 A3+-101.5 AN++5510 RMS THD CF I IIIII Z

83.5

5

DC



C.A 8331 - C.A 8333 - C.A 8336 - C.A 8436 Power and Energy quality Analysers

C.A 8330

QUALLS

The experience of the Qualistar, ensuring high performance

- 5 voltage inputs & 4 current inputs
- 🥚 10-minute Inrush mode
- Calculation of distorting power
- IP67: all-terrain model available





- Measure all the necessary voltage, current and power parameters for full diagnosis of an electrical installation.
- All the power measurements needed to make an energy efficiency diagnosis
- Capture and record all the parameters, transients, alarms and wave forms simultaneously.
- Proven simplicity of use.

True m Rush





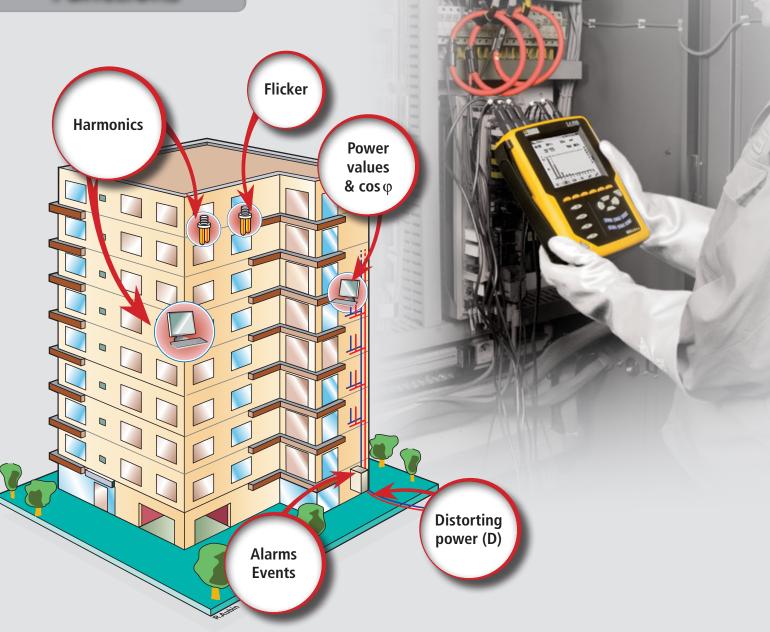
Designed for inspection and maintenance teams in industrial or administrative buildings, the Qualistar can provide a snapshot of the main electrical network quality characteristics. Easy to handle and precise, these instruments also offer a large number of calculated values and several processing functions.



C.A 8336 & C.A 8436: 5 voltage inputs and 4 current inputs.

The whole range benefits from a set of inserts and rings for customizing the colour-coding in each country. Equipped with IP67 connections to ensure water-proofing, the C.A 8436 is also compatible with all the existing Qualistar measuring accessories.

Functions



- Real-time display of wave forms (4 voltages and 4 currents)
- ▶ Half-period RMS measurements of voltages and currents
- Intuitive use
- > Automatic recognition of the different types of current sensors
- Measurement on any type of installation: three-phase, Aron, etc.
- Integration of all the DC components
- Measurement, calculation and display of harmonics up to the 50th order,
- Display of phasor diagram
- Measurement of P, N, Q₁, S and D power values (total and per phase)
- Energy measurement (total and per phase)
- Calculation of the K Factor & FHL
- Calculation of distorting voltages and currents

- Calculation of the cos φ displacement power factor (DPF) and the power factor (PF)
- Inrush over up to 10 minutes
- **Capture of hundreds of transients lasting several tens of μs**
- Calculation of Pst & Plt flicker values
- Unbalance calculation (current and voltage)
- Monitoring of the electrical network with setting of alarms
- IEC 61000-4-30 Class B
- Automatic parameter settings for EN 50160 reports
- Back-up and recording of screenshots (image and data)
- Recording and export on PC
- Software for data recovery and real-time communication with a PC

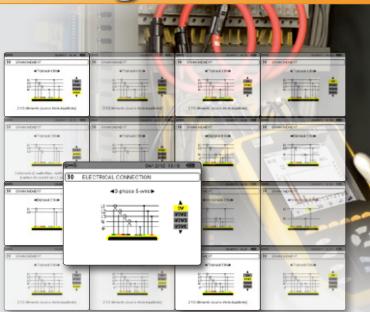
Functions

Connections

The Qualistar models are ideal for applications on all types of electrical networks, from the simplest to the most complex:

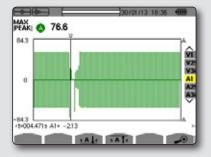
- Single-phase, split-phase and three-phase with or without neutral
- All types of 2, 3, 4 and 5-wire electrical networks
- 2-wattmeters method
- ARON
- 2 1/2 elements...





Longer Inrush... over 10 minutes!

The Inrush current corresponds to the maximum input current drawn by an electrical device when it is powered up. This measurement helps to size the electrical installation correctly.





The Inrush is measured over a period of 10 minutes. Once you have chosen the acquisition mode (RMS or peak), the Qualistar captures everything.



Short or long-term flicker

The flicker (as defined by the IEC/EN standard) characterizes voltage variations which cause lighting fluctuations, for example.

According to the applicable standards, the Flicker level is expressed by two parameters:

• Pst (short-term flicker)

Calculation of the Pst, which is used to assess the flicker level, is based on statistical processing of the voltage signal sampled. It is measured over a period of 10 minutes

• Plt (long-term flicker)

This is a multiple of the Pst. It is measured over a period of 2 hours.

Energy values, including Tonnes Oil Equivalent

The Qualistar models measure energy. This mode displays all the values relating to power and energy.

- "Start" and "Stop" keys to activate and deactivate summing of the energy values.
- A new feature is the wide variety of units available: kW, Joule, nuclear toe, non-nuclear toe, BTU, etc








The harmonic currents flowing in a network lead to increased losses in the windings. This results in heating of the transformer and reduces the life span of the instruments connected.

- compliance with the NF EN 50464-3 standard for calculating K to determine transformer's derating.
- the FHL and European K factor parameters are recorded and measured simultaneously.



Harmonics

All the useful parameters are measured: global THD and per phase on U, I, V and VA, phase offset of harmonics. Some models offer a VA harmonics function and an "expert mode".





New: the harmonics measurement function is more comprehensive:

- calculation of the harmonics in %f and %r
- decomposition of the harmonics on the neutral conductor
- calculation of the distorting voltages and currents

Distorting power

New!

Breakdown of the reactive power values, with the concept of non-active power (N), distorting power (D) and reactive power (Q_1) .

- The deforming power (D) for sizing the anti-harmonic filters.
- The reactive power (Q₁) linked to the phase shift of the fundamental for sizing the capacitor bank for power phase correction.
- The total reactive power (N) of the installation.

Configuration

- Users enter the instrument's general parameters directly (date and time, display contrast, colour, etc.).
- The menus, help screens and pop-ups are translated into all the languages.
- They select the type of network to which the Qualistar is connected.
- They configure the measurement and recording parameters.



COULEURS COULEURS Courant LI Tension L2 Courant L3 Tension N Courant N Courant N Courant N

Display



Ratios and sensors

When they are connected, the current sensors are recognized automatically by the Qualistar.

By configuring the ratios, it is possible to obtain **direct readings of the measurements** on the transformer primary.



Practical advantages

Accessible on the front panel of the Qualistar, screenshots can be produced simply by pressing a key. The Help function is available at every stage.

? Help

If you have any hesitations, the **Help** key clearly explains the functions applicable to the screen display.

W	(?) 13/02/13 16:57 (III)
E .	Inductive effect
+	Capacitive effect
w	Active power (P)
Wdc	Direct power
VAR	Reactive power (Q)
VAD	Distortion power (D)
VA	Apparent power (S)
PF	Power factor
φ	Fundamental power factor
tanΦ	Tangent
Φw	Angle of voltage referenced to current

Screenshot

When this key is pressed, the instrument takes a screenshot. The screen displayed is then saved automatically with time/date-stamping.



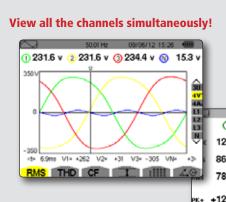
Display

View the characteristics of a network instantaneously

OBSERVATION

Graphics 🖻 🖻 🖻

The Qualistar models allow you to view all the inputs simultaneously. The measurements are displayed as waveforms; values or Fresnel diagrams.



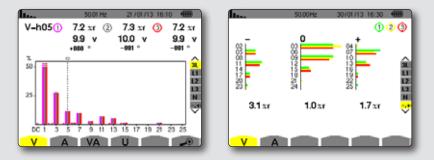
<u> (1) (2) (3</u> 223.2 vz 221.9 V3 222.8 V 3V 3A 11 12 Φ<u>e</u> +120° Φ₂₀ +119° ₽₂₁ +120° 0.4 x RMS THD 0 1283 1237 1333 ŝù 862.9 832.0 887.6 78.7 A. 783.0 745.0 788.0 A. L3 N +1260 +1202 +1275 + 87.5 A -1268 -1204 -1285 - 88.3 RMS THD CF 1 IIII 4.0

DIAGNOSTICS

Harmonics mode

Global THD and per phase on U, I, V and VA in % and RMS value, phase offset of harmonics. They offer the expert mode for the Harmonics function. These two instruments can be used to analyse the influence of the harmonics on heating of the neutral or on rotating machines.

GLOBAL THD 💌 💌



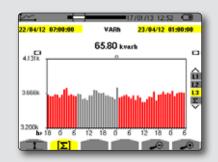
W Power/Energy mode

This mode displays all the values concerning power and energy. The "start" and "stop" keys can be used to activate and deactivate totalizing of the energies.

POWER MEASUREMENT 💎

	0	(2)	0	
P (W)	+34.83k	+34.77k	+34.60k	ŝ
Pác (W)	+0	+0	+0	11
Q. (var)	≋+19.71k	€+20.26k	€+20.01k	13
D (var)	1.23k	1.12k	0.55k	~
8 (VA)	40.04k	40.26k	39.98k	

INTEGRATION OF POWER / ENERGY OVER A PERIOD OF TIME ()





Monitor everything,

Configuration 🕤

Recording mode

- More than 450 recordable values with all the required parameters and graphic display.
- Programmable recording period and storage rate.

New! Quick start-up:

- Immediate start of recording
- Automatic indication of Min/Max values
- Auto-completion of measurement campaign names •



1				04/1	2/12 16:	05 🛲
10% I	TREND	MODE				
o Urms	⊖ Uidc	o Upk+	o Upk-	oUcf	∘Uthdf	⇔Uthdr
• Vrma	 Vdc 	o Vpk+	o Vpk-	o Vcf	 Vthdf 	 Vthdr
Arma	+ Adc	0 Apk+	¢ Apk-	 Acf 	+ Athdf	+ Athdr
w	• Walc	AV .	• VAD	• VA		
• FF	• cos ♦	• tan∳				
PST	• PLT	OFHL	• FK	• Vunib	+ Aunib	H₂
	1/2		1/4	_	_	_
E			34	LCL.	٠	0

△ Alarms mode

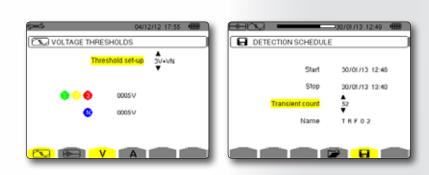
- Up to 40 alarms can be set simultaneously!
- Threshold overruns to be monitored can be configured during set-up.
- For each alarm threshold overrun, a time/date-stamped recording of the event is made with the duration and the extreme values.
- Possibility of modifying the end dates for programmed alarms.



Start 04/12/12 10:00	
Start 04/12/12 10:00	
Start 04/12/12 10:00	_
Start 04/12/12 10:00	
Stop 06/12/12 10:00	
Name TRE02	
Name TRF02	
	_
9=4 📄 📄 🎽 🔒	۲

Transients mode

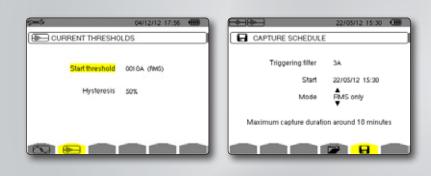
- Capture of events on the voltage and current with triggering according to thresholds.
- Capture of hundreds of transients.
- Display of events as short as a few tens of μ s.





Inrush & TrueInrush

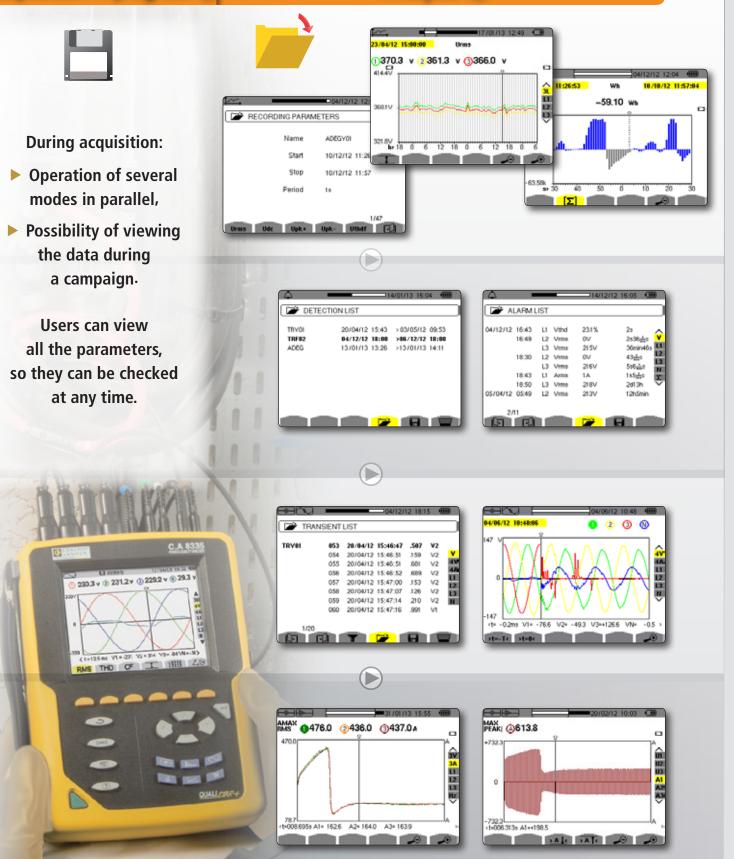
- Monitoring of the Inrush current for a load when it is powered up.
- Records the currents, voltages and frequency.
- For correct sizing of electrical installations. •
- To view source switching faults. •



with more parameters

Acquisition in progress 🕥

Analysis 🕥



Special all-terrain C.A 8436

A rugged, waterproof C.A 8436, the special Qualistar+ for all conditions and all seasons!



- Indoor and outdoor use, including in the rain
- 5 voltage inputs, 4 current inputs
- Continuous, simultaneous recording of all the parameters
- Monitoring with alarms
- All installation types



Specific caps have been developed to ensure maximum waterproofing for the C.A 8436 analyser.

For less restricted working, the C.A 8436 is self-powered by the phase, from 100 V to 1,000 V, AC or DC.

A @33.68 A @39.17 A @

The rugged site case is ideal for industrial use in factories, production workshops, etc. It is so rugged that it can even withstand projections of solids or liquids.

Specific accessories for this model: mains lead, MiniFlex® sets of voltage leads MiniFlex® and AmpFlex® clamps.

ACCESSORIES

Essailec plug for all the Qualistar models

A cable with an ESSAILEC plug can be used for testing without disturbances or interruptions in the power supply circuit on meters and the protective relays installed in the secondary circuits of the current or voltage transformers. The main advantage is quick and simple measurement with maximum user safety.



Reeling Box

This practical magnetized winder equipped with the MultiFix system allows you to adjust the length of your cables. It can be opened so that users can install banana-type leads for voltage measurements or MiniFlex® MA193-250 flexible sensors for current measurements. It also provides a simple means of stowing your cables.

PA31ER adapter

This enables self-powering of the Qualistar+ via the phase from 100 V to 1,000 V, AC or DC. It is connected directly to the voltage inputs and is:

- IP53
- IEC 61010 CAT III 1,000 V / CAT IV 600 V.



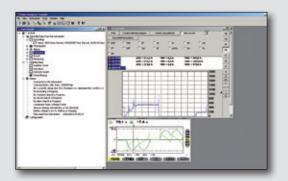


Accessories and software

ACCESS	ORIE	s A				6	Ć) 🔏		R
Model	MN93	MN 93A	MA193-250	MA196-350 MA193-350	PAC93	A196-610 A193-450	A193-800	C193	E3N	J93
Measurement range	500 mA to 200 Aac	0.005 AAC to 100 AAC	100 mA to 10 kAac	100 mA to 10 kAac	1 A to 1,000 AAc 1 A to 1,300 ADc	100 mA to 10 kAac	100 mA to 10 kAac	1 A to 1,000 Aac	50 mA to 10 AAc/DC 100 mA to 100 AAc/DC	50 A to 3,500 AAC 50 A to 5,000 AAC
Clamping Ø / length	20 mm	20 mm	Ø 70 mm / 250 mm	Ø 100 mm / 350 mm	1 x Ø 39 mm 2 x Ø 25 mm	Ø 190 mm / 610 mm Ø 140 mm / 450 mm	Ø 250 mm / 800 mm	52 mm	11.8 mm	72 mm
IEC 61010		cat III / Cat IV	1,000 V 600 V	cat III / Cat IV	600 V CAT III / 300 V CAT IV	1,000 V 600 V		600 V CAT IV	600 V CAT III / 300 V CAT IV	600 V CAT III / 1,000 V CAT IV

SOFTWARE

The measurements made with the Qualistar can be processed using two software products; POWER ANALYZER TRANSFER delivered as standard and **DataView** available as an option.



Power Analyzer Transfer

- Configuration of the instrument: setup, recording, alarms
 Real-time display
- Processing of the recorded data and the alarms
- ► Transfer of screenshots and transients
- ▶ Data export into Excel spreadsheets
- ▶ Data export in graphic form in Windows™



Data*View*°

The simple-to-use **DataView** software automatically recognizes the instrument connected to the PC and opens the corresponding menu. Users have direct access to:

- database management
- EN 50160 report management

DataView is compatible with other Chauvin Arnoux[®] products: Qualistar+ power analysers, C.A 8220 & C.A 8230 power analysers, F400 and F600 multimeter clamps, and other measuring instruments.

Minimum operating system requirements: Windows[®] 7, 8 and 10.



EN 50160

The EN 50160 European standard regulates the quality of the voltage distributed by electricity suppliers. To define the quality of the voltage, a measurement campaign must be carried out over a 7-day period with an IEC 61000-4-30 instrument. The measurements correspond to the different types of disturbances liable to affect the voltage:

voltage drops, outages, overvoltages, slow voltage variations, network frequency variations, voltage unbalance, harmonics, rapid voltage variations, flicker. Once these measurements have been taken, the recorded data are analysed.

The PAT software automatically configures the instrument in compliance with the standard.

The Dataview[®] software can be used to generate the report automatically in compliance with the EN50160 standard.

Technical specifications	C.A 8331	C.A 8333	C.A 8336	C.A 8436	
Number of channels	3L	J / 4I	4U /	4	
Number of inputs	4V / 3I 5V / 4I				
Voltage (TRMS AC+DC)		2 V to	1,000 V		
Voltage ratio		up to	500 kV		
Current (TRMS AC+DC) MN clamps		MN93: 500 mA to 200 AAC; M	IN93A: 0.005 AAC to 100 AA	c	
C193 clamp		1 A to 1	,000 Aac		
AmpFlex [®] or MiniFlex [®] clamps		100 mA to	10,000 AAC		
PAC93 clamp		1 A to 1,3	800 Aac/dc		
E3N clamp		50 mA to	100 Aac/dc		
J93		50 A to 3,500	Aac / 5,000 Adc		
Current ratio			60 kA		
Frequency		40 Hz t	o 69 Hz		
Power values		W, VA, var, VAD, P	F, DPF, cos φ, tan φ		
Energy values		Wh, varh,	VAh, VADh		
Harmonics		,	es		
THD		yes, orders 0	to 50, phase		
Expert mode	-		yes		
Transients	-	50	21	0	
Flicker Pst		y	es		
Plt	-	-	Ye	-	
Inrush mode	-	yes on 4 periods	yes > 10	minutes	
Unbalance yes		у	es		
Recording Min/Max			es		
of a selection of parameters at the max. sampling rate	4 hours to 2 weeks	A few days to several weeks	2 weeks to se		
Alarms	-	4,000 of 10 different types	10,000 of 40 d	ifferent types	
Peak			es		
Vectorial representation			matic		
Display			20 x 240, diagonal 148 mm		
Capture of screens and curves		12	50)	
Electrical safety			CAT III / 600 V CAT IV		
Protection		IP53 / IK08		IP67	
Languages			han 27		
Communication interface			SB		
Battery life			3 hours		
Power supply	9		tery or external mains charge		
Dimensions		240 x 180 x 55 mm		270 x 250 x 180 mm	
Weight		1.9 kg		3.7 kg	

STATE AT DELIVERY FOR THE C.A 8336, C.A 8333 AND C.A 8331

Models without sensors

One Qualistar+ analyser delivered with a bag for accessories, 5 x 4 mm banana voltage leads 3 m long, 5 crocodile clips, a set of 12-colour inserts/rings for identifying the leads and inputs, a scratch-proof screen-protection film (mounted), a USB cable, a mains power cable, a mains power pack, a safety datasheet, a multi-language operating manual CD and a PC data retrieval software CD (Power Analyser Transfer).

STATE AT DELIVERY FOR THE C.A 8436

nd replacement parts

Models without sensors: delivered with bag no. 21, USB cable, IP67 mains power cable, 5 x 3 m black IP67 BB196 banana leads, 5 lockable crocodile clips, 12-colour identification kit for the leads and inputs, scratchproof screen-protection film (mounted), safety datasheet, CD containing the multi-language operating manual and CD PC data retrieval software and CD containing PC data retrieval software (Power Analyzer Transfer).

References for	ordering
C.A 8336 alone	P01160591
C.A 8333 alone	P01160541
C.A 8331 alone	P01160511
C.A 8436 alone	P01160595

	Accessories
MN93 clamp	P01120425B
MN93A clamp	
MiniFlex® MA193, 250 mm	
MiniFlex [®] MA193, 350 mm	P01120567
MiniFlex® MA196, 350 mm IP6	57 P01120568
PAC93 clamp	P01120079B
AmpFlex [®] A193 450 mm clam	
AmpFlex [®] A193 800 mm clam	рР01120531В
AmpFlex [®] A196, 610 mm IP67	clamp P01120554
C193 clamp	P01120323B
E3N clamp	
E3N Adapter	
E3N mains power pack	P01120047
J93 clamp	P01120110
Battery pack	P01296024
ESSAILEC casing	P01102131
	P01102149
PA31ER mains adapter	

Qualistar screen film......P01102059 Set of id. rings/inserts P01102080 Set of caps (C.A 8436).....P01102117 Set of 5 x 3 m IP67 (BB196) banana leads.....P01295479 Carrying bag no. 21 P01298055 Carrying bag no. 22P01298056 C.A 8436 Banana mains cableP01295496 USB-A USB-B lead.....P01295293P01101959 5 A box..... Mains power pack (C.A 8331-33-35-36)..... P01102057 IP67 mains lead (C.A 8436)..... P01295477 Dataview[®] Software.....P01102095 Lockable crocodile clips (x 5) P01102099 Kit containing 5 banana leads, 5 crocodile clips and P01295483 1 set of coloured rings Kit containing 4 banana leads, 4 crocodile clips and 1 set of coloured ringsP01295476



 FRANCE

 Chauvin Arnoux

 190, rue Championnet

 75876 PARIS Cedex 18

 Tel: +33 1 48 5 44 38

 Fax: +33 1 46 27 95 59

 export@chauvin-arnoux.for

 www.chauvin-arnoux.for

UNITED KINGDOM

Chauvin Arnoux LTD Unit 1 Nelson Ct, Flagship Sq, Shaw Cross Business Pk Dewsbury, West Yorkshire - WF12 7TH Tel: +44 1924 460 494 Fax: +44 1924 455 328 info@chauvin-arnoux.co.uk www.chauvin-arnoux.com

MIDDLE EAST

Chauvin Arnoux Middle East P.O. BOX 60-154 1241 2020 JAL EL DIB - LEBANON Tel: +961 1 890 425 Fax: +961 1 890 424 camie@chauvin-arnoux.com www.chauvin-arnoux.com